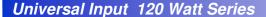
CENB1121





ITE Switch-Mode Power Supply

- ·100-240VAC Universal Input
- ·Meets EISA2007, CEC Efficiency Level V, EU (EC) No 278/2009 Phase II
- ·Desktop Style
- •12V to 48V Single Output Models, up to 120W
- ·Modified and Custom Designs Available
- ·Regulated Output with Low Ripple
- ·Impact-Resistant Polycarbonate Enclosure
- ·No Load Power Consumption <0.5W
- •Meets UL/EN/IEC60950-1, 2nd Edition













Specifications	All Specifications are typical at nominal input, full load at 25°C unless otherwise stated.					
AC Input	100-240Vac, +/-10%, 47-63 Hz, 1∅	MTBF	100,000 hours calculated			
Input Current	100 Vac: 2.2 A	Hold-up Time	18 ms min. @ 115Vac, 60 ms min. @ 230 Vac			
Inrush Current	60A peak @ 264Vac, cold start	Overload Protection	Hiccup Mode			
Input Fuse	3.15A, 250V Internal Primary Current Fuse provided	Short Circuit Protection	Hiccup Mode			
Efficiency	Meets International Efficiency Level V	Topology	Switching – Fixed Frequency Flyback			
Output Voltage	See chart	Safety and EMC Approvals	EN/IEC/CSA/UL60950-1, 2 nd Edition EMC: See chart			
Output Power	See chart	Dielectric Withstand	Input-Output: 4,242Vdc Input-GND: 1,500Vac, Output-GND: 500Vdc			
Ripple and Noise	1% pk-pk max., 20MHz BW	Operating Temperature	0° to 40°C, no derating			
Line/Load Regulati	on Excluding Cord: Line: +/- 1%, Load: +/-5%	Storage Temperature	-30 to +85°C			
Transient Respons	e 500µs max., 50% load step, typical	Relative Humidity	5% to 95%, non-condensing			
Minimum Load	Not required	Altitude	0 to 10,000 ft			
Case Material	Black 94V0 Polycarbonate	Output Connections Conn	Cable: 18AWG, 1,500mm, 4 conductor nector: Ault #3, 2.5mm or Ault #51, 6-pin Molex			
Case Dimensions	209mm x 64.4mm x 46mm, see mechanical drawing	Weight	700g			

EMI/EMC Compliance					
Conducted Emissions	FCC Part 15, Class B, EN55022 Class B, EN55024				
Radiated Emissions	FCC Part 15, Class B, EN55022 Class B, EN55024				
Voltage Fluctuations	EN61000-3-3, Line Flicker				
Static Discharge Immunity	EN61000-4-2, 6kV Contact Discharge, 8kV air discharge				
Radiated RF Immunity	EN61000-4-3, 3V/m.				
EFT/Burst Immunity	EN61000-4-4, 2kV/5kHz				
Line Surge Immunity	EN61000-4-5, 1kV differential, 2kV common-mode				
Conducted RF Immunity	EN61000-4-6, 3Vrms				
Power Frequency Magnetic Field Immunity	EN61000-4-8, 3A/m				
Voltage Dip Immunity	EN61000-4-11 crit. A, 100Vac 60Hz, 40%/5 cycles with 70% full load.				
Line Frequency Harmonics	EN61000-3-2, Class A				

CENB1121



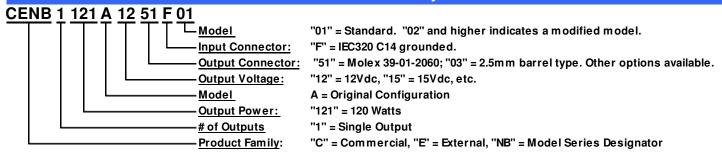


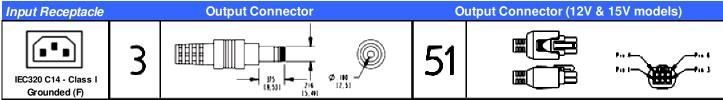
ITE Switch-Mode Power Supply

3 Year Warranty

Model Number	Volts (V)	Output Current (max)	Max Watts	Ripple (Vp-p max)
CENB1121A1251F01	12 V	10.0 A	120 W	120mV
CENB1121A1551F01	15 V	8.0 A	120 W	150mV
CENB1121A1803F01	18 V	6.6 A	120 W	180mV
CENB1121A2403F01	24 V	5.0 A	120 W	240mV

Model Number Key



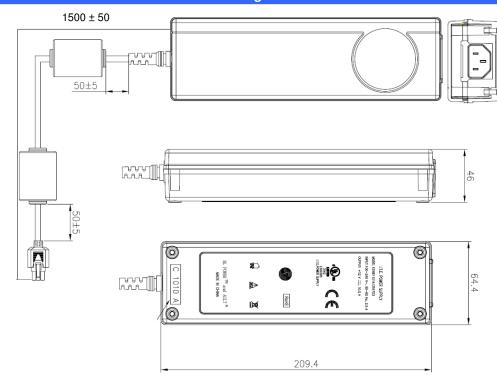


"#3" Connector is 2.5mm barrel type, center (+)

"#51" Connector is Molex 39-01-2060 or equivalent.

<u>"51" Connector Pinout:</u> Pins 1, 4: (+), Pins 3, 6: (-). Mate = Molex 39-01-2061 or equiv.

Outline Drawing



Dimension is in mm.

Data Sheet © 2012 SL Power Electronics Corp. The information and specifications contained herein are believed to be correct at the time of publication. Rev. 6-29-2012 However, SL Power accepts no responsibility for consequences arising from reproduction errors or inaccuracies. Specifications are subject to change without notice.